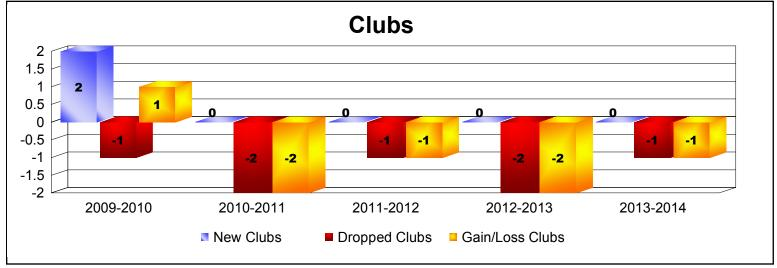
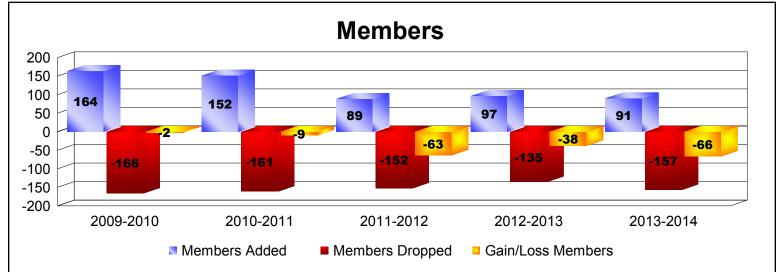
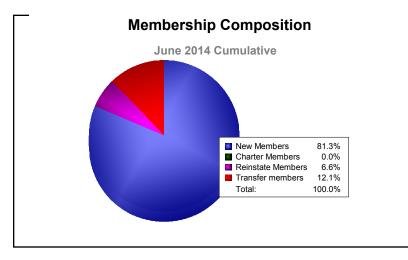
District A 2

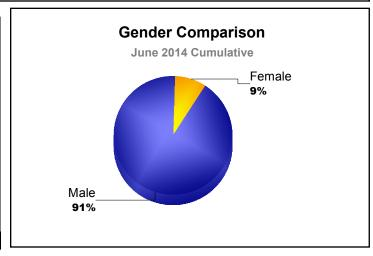
As of June 2014 Cumulative

Year	New Clubs	Dropped Clubs	Gain/ Loss Clubs	New Members	Charter Members	Reinstate Members	Transfer Members	Total Member Added	Total Members Dropped	Gain/ Loss Members
2009-2010	2	-1	1	102	44	8	10	164	-166	-2
2010-2011	0	-2	-2	134	3	2	13	152	-161	-9
2011-2012	0	-1	-1	76	0	2	11	89	-152	-63
2012-2013	0	-2	-2	80	0	6	11	97	-135	-38
2013-2014	0	-1	-1	74	0	6	11	91	-157	-66
Average	0	-1	-1	93	9	5	11	119	-154	-36









MBR0065 Page 1 of 1 9/2/2014 12:29:02PM